

Orange County Transportation Authority

Measure M2 and TDA Forecast Review

Fran Mancia

Vice President of Government Relations

Fran.Mancia@AvenuInsights.com

Tom Adams

Client Success Manager

Thomas.Adams@AvenuInsights.com

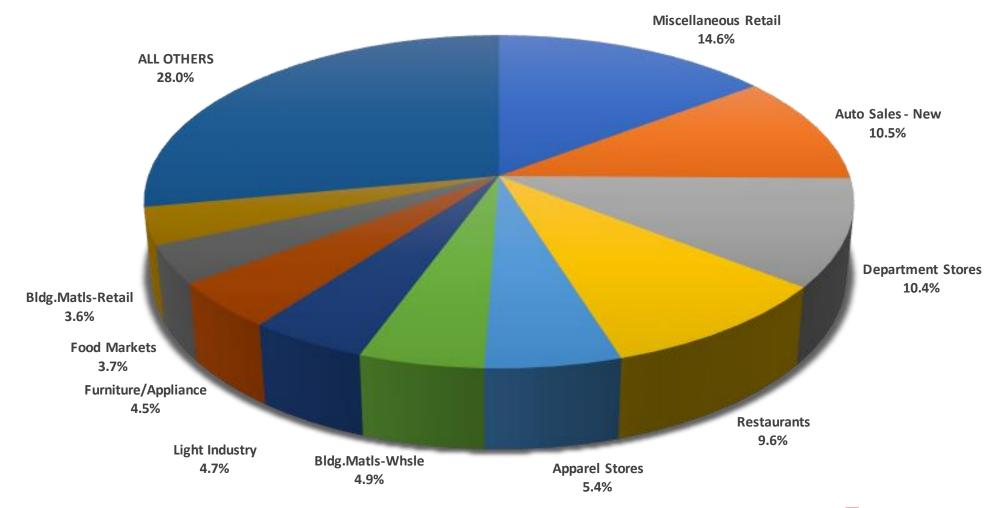
May 2021 Update

Agenda

- Top Segments, Quarterly Performance, & Top 25 Businesses
- Sales Tax Revenues Compared to Income
- Employment Compared to Sales Tax per Capita
- Coronavirus Impacts
- Forecast Assumptions and Recovery Projections

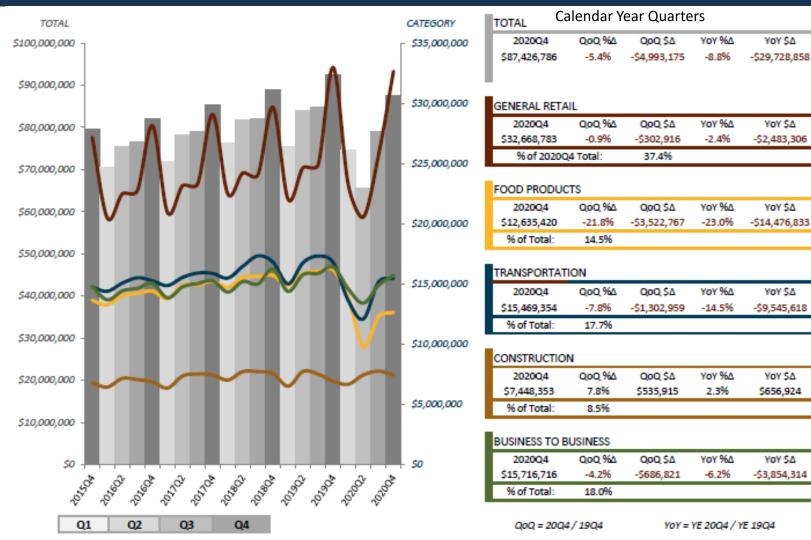


Top 10 Segments





Quarterly Performance





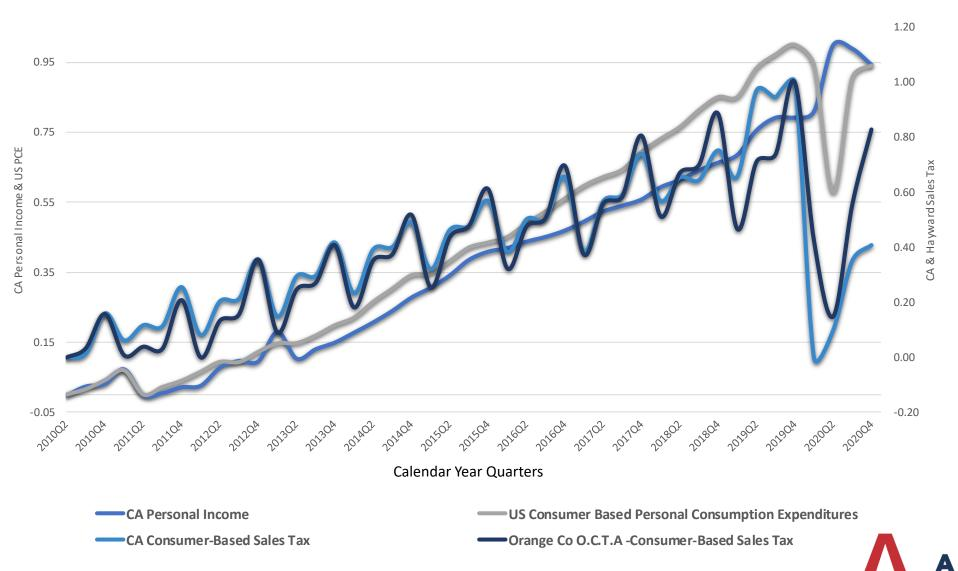
Top 25 Sales Tax Generators (Alpha Order)

AMAZON.COM - EC
AMAZON.COM SERVICES - EC
APPLE STORES
ARCO AM/PM MINI MARTS
BEST BUY STORES
BESTBUY.COM - EC
CHEVRON SERVICE STATIONS
COSTCO WHOLESALE
DEPT OF MOTOR VEHICLES
DISNEYLAND
EBAY - EC
GANAHL LUMBER COMPANY
HOME DEPOT

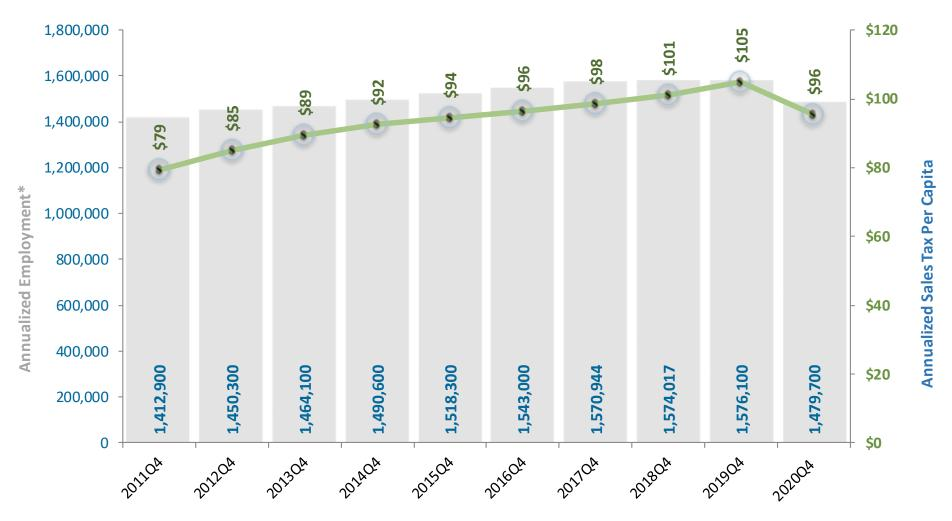
LOWE'S HOME CENTERS MCDONALD'S RESTAURANTS NORDSTROM DEPARTMENT STORE RALPH'S GROCERY COMPANY SHELL SERVICE STATIONS STATER BROS MARKETS **TARGET STORES TESLA** T-MOBILE **UNION 76 SERVICE STATIONS VONS GROCERY COMPANY WAL MART STORES**



Sales Tax Revenues Compared to Income



Employment Compared to Sales Tax Per Capita





Coronavirus: COVID-19 Impacts

What Have We Learned?

- Pandemic recession is unique with unique impacts
- Primary declines have been in restaurants, gas stations, and 'traditional' retail (malls & main street)
- Internet spending has offset much of the decline in retail
- New Wayfair revenues from out of state internet sales also were a major offset to sales tax declines
- Employment losses concentrated in low wage sectors such as hospitality and service sectors



Forecast Assumptions

- Vaccine distribution will continue with vaccines available for all who want them in California by Summer 2021
- California business restrictions tiering system will end by June 30 and consumers will adjust to the 'new normal'
- Another re-sheltering/business tier regulations period will not take place in Fall/Winter 2021
- Federal Stimulus and Monetary policies helped overall economic health and will help avoid a longer and/or deeper recession



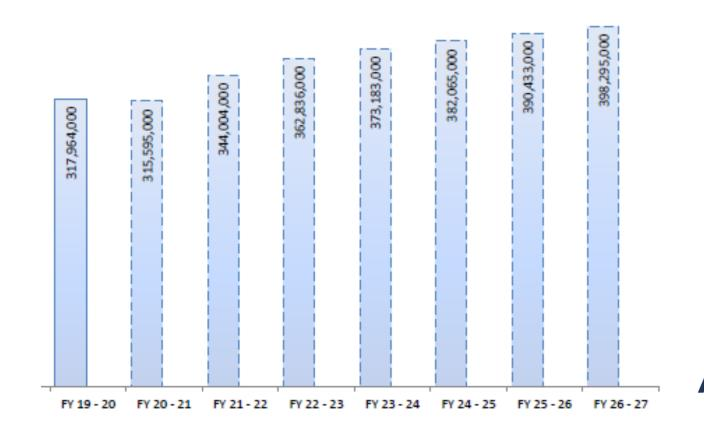
Recovery Forecast Assumptions

Sales Tax Forecast Recovery Assumptions

- Pent up demand & record levels of savings, will increase consumer consumption & a rebound in sales tax in FY 21/22
- Work from home will gradually ease in 2021 & 2022, domestic travel will return by 2022, business and convention by 2023, and international travel will return in 2024.
- While inflation is a potential brake to future economic growth, there is a lack of consensus of the threat, and it is likely several years off due to lingering unemployment.
- Virus variants, while a potential threat, are managed through current vaccination program.

Measure M2 (1/2%) Forecast Projections

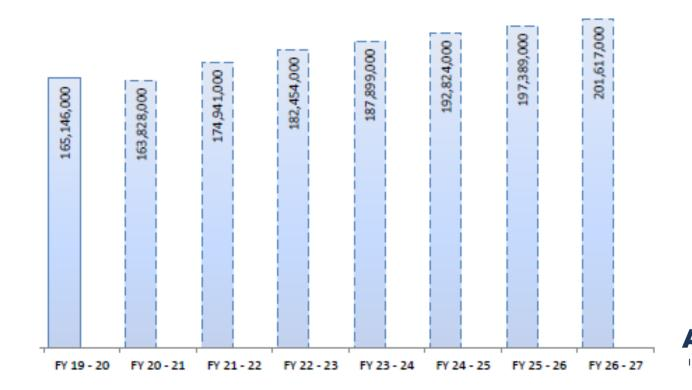
Voter Approved	FY 19 - 20	FY 20 - 21	FY 21 - 22	FY 22 - 23	FY 23 - 24	FY 24 - 25	FY 25 - 26	FY 26 - 27
Gross Cash Projection	317,964,000	315,595,000	344,004,000	362,836,000	373,183,000	382,065,000	390,433,000	398,295,000
Percent Change	-4.3%	-0.7%	9.0%	5.5%	2.9%	2.4%	2.2%	2.0%





TDA (LTF) 1/4% Forecast Projection

County Transportation	FY 19 - 20	FY 20 - 21	FY 21 - 22	FY 22 - 23	FY 23 - 24	FY 24 - 25	FY 25 - 26	FY 26 - 27
Gross Cash Projection	165,146,000	163,828,000	174,941,000	182,454,000	187,899,000	192,824,000	197,389,000	201,617,000
Percent Change	-5.9%	-0.8%	6.8%	4.3%	3.0%	2.6%	2.4%	2.1%





QUESTIONS?

