

Rail Program Update





Special Needs Advisory Meeting August 25, 2009

Metrolink Service Expansion Program

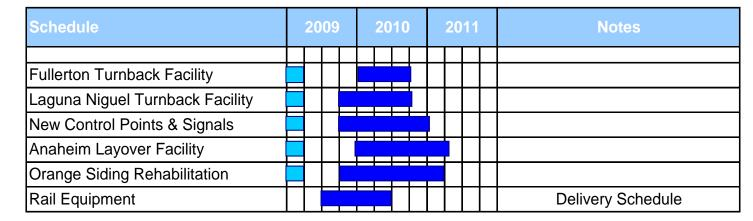




Project			Cost (millions)
Fullerton Turnback Facility		\$	19.50
Laguna Niguel Turnback Facility New Control Points & Signals		\$ \$	23.60 15.00
Anaheim Layover Facility Orange Siding Rehabilitation		\$ \$	11.80 7.00
Project/Construction Management SUBTOTAL	Ongoing	\$ \$	18.00 94.90
Equipment (locomotives, cab cars and trailers) TOTAL		\$ \$	144.00 238.90

Legend:





Grade Crossing Safety Enhancements





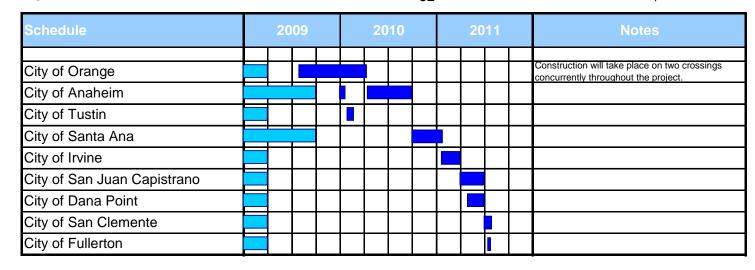
Project	Number of Crossings	Cost nillions)
City of Orange	16	\$ 21.80
City of Anaheim	14	\$ 14.30
City of Tustin	1	\$ 0.80
City of Santa Ana	10	\$ 2.60
City of Irvine	2	\$ 13.90
City of San Juan Capistrano	5	\$ 3.50
City of Dana Point	1	\$ 7.20
City of San Clemente	2	\$ 1.70
City of Fullerton	1	\$ 2.00
Contingency (right-of-way, program management, & signals)		\$ 2.20
TOTAL	52	\$ 70.00

Legend:

Final Design

Construction

Date: June 2009



Station Improvements





Project	(i	Cost
	(,
Fullerton Parking Structure (810)	\$	41.97
Orange Undercrossing	\$	8.75
Orange Parking Structure (600)	\$	30.00
Tustin Parking Structure (825)	\$	17.50
Laguna Niguel/Mission Viejo (500)	\$	29.00
Fullerton Video Surveillance System (VSS)	\$	0.75
Santa Ana VSS	\$	0.75
Tustin VSS	\$	0.70
TOTAL	\$	129.42

Legend	d:
	PA/ED
	Final Design
	Construction

Schedule	2009	2010	2010 2011 Notes					
Fullerton Parking Stucture				Design/build contract				
Orange Undercrossing				Completion date August 10, 2009				
Orange Parking Structure				Coop Agreement - July 13, 2009				
Tustin Parking Structure				Completion date June 2011				
Laguna Niguel/Mission Viejo				MOU to Board in September 2009				
Fullerton VSS		Design/build contract		Design/build contract				
Santa Ana VSS		Design/build contract						
Tustin VSS		Design/build contract						

LOSSAN Grade Separation Projects





Project	(1	Cost millions)
17th Street - Santa Ana (Proposed)	\$	89.00
Orangethorpe Avenue - Anaheim (Proposed)	\$	94.00
Ball Road - Anaheim (Proposed)	\$	71.00
Grand Avenue - Santa Ana (Proposed)	\$	72.00
Main Street - Orange (Proposed)	\$	69.00
State College Boulevard - Anaheim	\$	70.00
Sand Canyon Avenue - Irvine	\$	60.00
Santa Ana Boulevard - Santa Ana	\$	74.00
TOTAL	\$	599.00

Legend:

Project Concept
Project Approval
Final Design
Construction

Date: June 2009

Schedule	20	09	20)10	20	11	20	12	20	13	20	014		201	5 2	20 1	6	20	17	2	018	3 2	2019
			Ц		Ш						П					П	Ш			Ц			
17th Street - Santa Ana													_		_								
Orangethorpe Ave - Anaheim													_										
Ball Road - Anaheim																							
Grand Avenue - Santa Ana																							
Main Street - Orange													Ţ										
State College Boulevard																							
Sand Canyon Ave														Ш									
Santa Ana Boulevard																							

^{*} Schedules are illustrated and dependent upon future funding availability.

Go Local Fixed-Guideway Program



Step Two Activities Underway: Conceptual Engineering, Alternatives Analysis, State/Federal Environmental Clearance



Anaheim Fixed-Guideway

Santa Ana Fixed-Guideway

Proposed Key Destinations

- Anaheim Regional Transportation Intermodal Center
- Platinum Triangle
- Anaheim Resort
- Convention Center

- Santa Ana Regional Transportation Center
- Civic Center
- Downtown Santa Ana
- Bus Rapid Transit Connections


Anaheim Regional Transportation Intermodal Center





Funding Source:	(r	Cost nillions)
Renewed Measure M - Project T Bond Proceeds	\$	81.60
Measure M Transit Revenue	\$	6.00
2008 State Transportation Improvement Program	\$	29.22
Proposition 116	\$	58.84
Federal Earmark	\$	3.20
TOTAL	\$	178.86

Current Status
Environmetal Clearance Underway
Architectural & Engineering Underway
Next Major Milestone: Notice of Intent/Notice of Preparation



Facilities Engineering



		Schedule
	Cost	2009 2010
(n	nillions)	
\$	1.70	
\$	2.50	
\$	0.70	
\$	0.70	
\$	1.50	
\$	0.40	
\$	0.29	
\$	0.15	
\$	0.40	
	TBD	
\$	6.00	
\$	7.00	
\$	21.34	
Fin	al Design	Construction
	\$ \$ \$ \$ \$ \$ \$ \$ \$ \$ \$ \$ \$ \$	(millions) \$ 1.70 \$ 2.50 \$ 0.70 \$ 0.70 \$ 1.50 \$ 0.40 \$ 0.29 \$ 0.15 \$ 0.40 TBD \$ 6.00 \$ 7.00

OCTA Facility Legend:

Ana	Anaheim Bus Base
GG	Garden Grove Bus Base
Irv CC	Irvine Construction Circle Bus Base
Irv SC	Irvine Sand Canyon Bus Base
SA	Santa Ana Bus Base
GWTC	Golden West Transportation Center
PEROW	Pacific Electric Right-of-Way

