Keeping Orange County Moving



California Transportation Commission

April 25, 2012



Welcome to Orange County







OCTA

- Regional Transportation Planning Agency
- Measure M local sales tax
- Freeway improvements
- 91 Express Lanes
- Countywide bus service
- Metrolink commuter rail service
- Local streets and roads
- Environmental mitigation programs





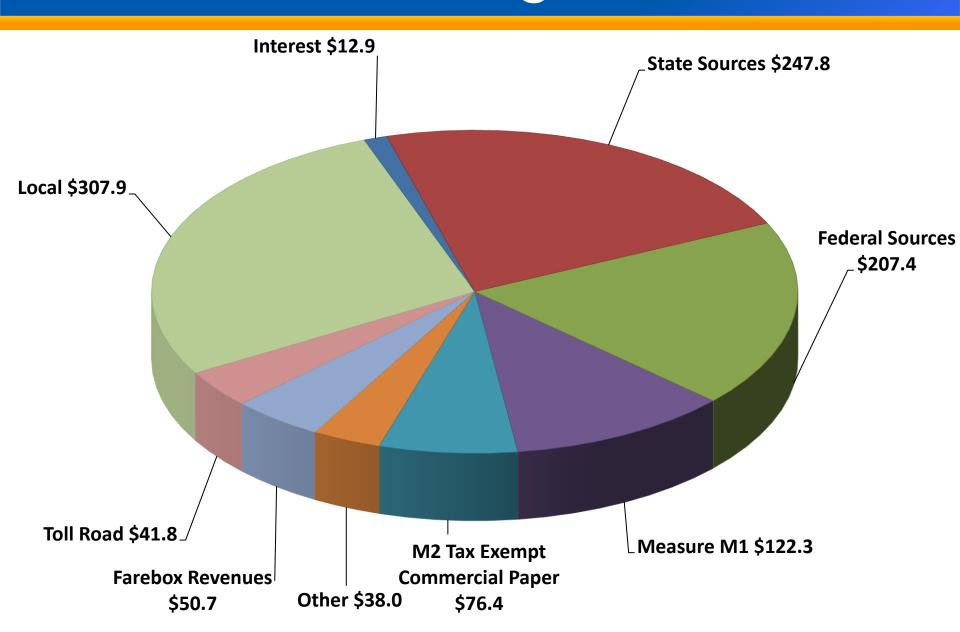









Total Annual Funding Sources (in millions)



Renewed Measure M (M2)

- Successful implementation of M1 completed in 2011
- Renewed by voters in 2006 –
 began collection April 2012
- 30-year, \$15 billion program
 - Freeways, Roads, Transit
 - Innovative Environmental Programs
 - Taxpayer Safeguards

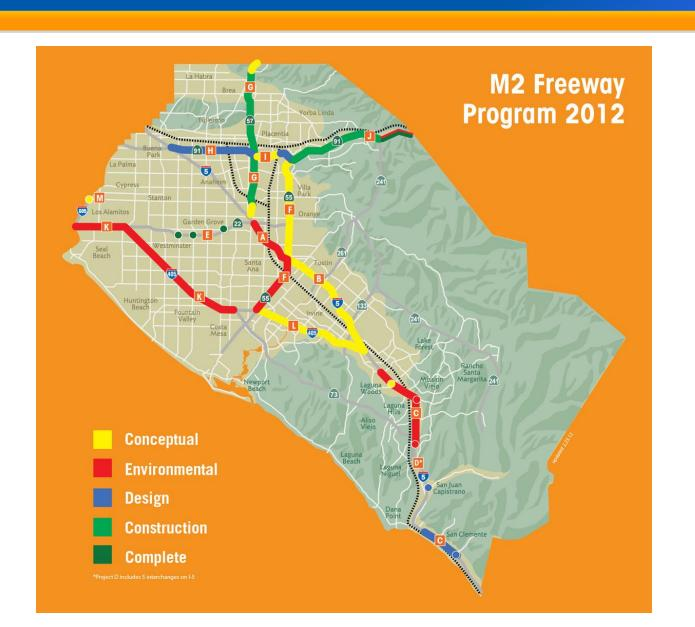




Project Delivery

Improvement	State	Federal	Local	Total Cost
West County Connectors	151,255	138,625	8,573	298,453
SR-91	107,360		14,000	121,360
SR-57	106,302		29,694	135,996
I-5	327,531	64,470	49,422	441,423
OC Bridges	258,781	188,319	142,524	589,624

M2 Freeway Program 2012



West County Connectors

- Seamless carpool lane connections
 - Adds second carpool lane on I-405 between SR-22 and I-605
 - Reconstructs on- and off-ramps and various bridges
 - Constructs soundwalls/retaining walls at various locations





SR-91 Improvements







SR-57 Improvements







I-5 Improvement Projects









I-405 Improvement Project

Existing conditions



Alternative 1



Alternative 2



Adds 2 general purpose lanes in each direction

Alternative 3



Adds an express lane facility and one general purpose lane in each direction

Innovative Solutions – 91 Express Lanes

- Built by a private company, OCTA purchased in 2003
- Purchase removed non-compete clause
- Congestion pricing model

Fast Facts

- Ridership increased 27%
- Revenue increased 34%
- HOV3+ usage increased 8%



Countywide Bus Service



Metrolink Commuter Rail





- •3 Metrolink Lines OC, IEOC, 91
- 48 trains serve nearly 4 million riders
- Metrolink Service Expansion
 Program add trains, track
 capacity, station
 improvements, connecting
 transit services

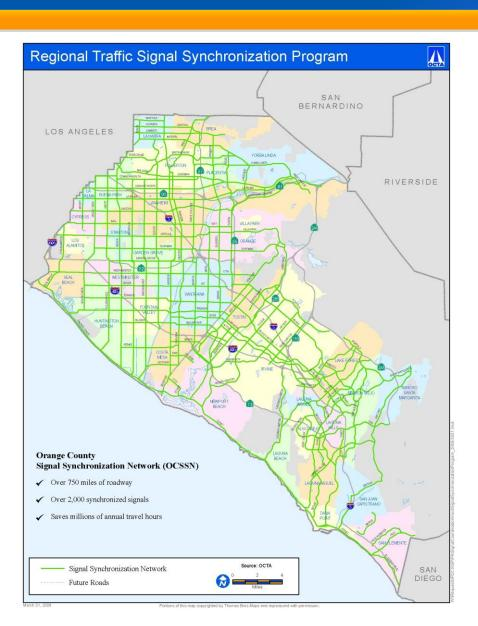
Trade Corridor Improvement Fund Bridge Projects CBRIDGES Improving safety. Removing delays. YORBA LINDA BLVD. California State University Fullerton Yorba Linda 57 PLACENTIA AVE State College Blvd Kraemer Blvd AWARD: July 2013 COMPLETE: March 2016 AWARD: Sept 2011 BLVD COMPLETE: June 2014 Tustin Ave/Rose Dr Placentia AWARD: July 2012 ROSE DR COMPLETE: December 2014 RAYMOND AVE CHAPMAN AVE **Fullerton** ORANGETHORPE AVE CROWTHER AVE **LEMON ST BNSF RIGHT-OF-WAY** BNSF RIGHT-OF-WAY ORANGETHORPE AVE Raymond Ave Lakeview Ave Placentia Ave AWARD: June 2013 AWARD: July 2013 MIRALOMA AVE COMPLETE: March 2015 COMPLETE: March 2016 COMPLETE: June 2014 COMPLETE: Sept 2015 LA PALMA AVE 91 Anaheim STATE COLLEGE BLVD LA PALMA AVE SUNKIST ST LINCOLN AVE Lead Agency: City of Fullerton Lead Agency: Orange County Transportation Authority

Local streets and roads

- Fair Share Element: 18%
- Regional Capacity: 10%
 - Street widening
 - Intersections
 - Interchanges
- Signal Sync: 4%
- Total of M2= 32%



Signal Synchronization



Freeway Environmental Mitigation Program

- Innovative program
 mitigates impacts of freeway
 improvements
- Purchase of \$42 million of acquisition projects in progress
- \$5.5 million in restoration projects funded; another
 \$5 million approved





Water Quality Program

- Implement road and highway water quality improvement projects
- Two-tier grant program



Keeping Orange County Moving



California Transportation Commission

April 25, 2012

