

Measure M2 Project V Transit Operator Vendor Fair October 30, 2023

10:00am - 11:30am

Zoom Meeting

Agenda

1. Welcome and Opening Remarks 10:00am

2. Overview 10:05am

3. Vendor Presentations 10:10am – 11:00am

• Uber

• Transdev, Inc.

• Via Transportation, Inc.

• MV Transportation, Inc.

• Circuit Transit Inc.

RideCo Inc.

Butterfli Technologies Inc.

4. Vendor Breakout Rooms (Q&A with Individual Vendors*) 11:05am – 11:25am

5. Closing Remarks 11:25am – 11:30am

^{*}See Vendor Fact Sheet for list of participating companies.







Measure M2 Project V Transit Operator Vendor Fair

October 30, 2023





Agenda

- Opening Remarks
- Overview
- Vendor Presentations
- Vendor Breakout Rooms
- Final Questions & Concluding Remarks

Types of Services





Vendor Presentations







Main Session Room Meet at 11:25am







Final Questions





OCTA Transit Operator Vendor Fair

October 2023

Uber Transit

Uber Transit 70+ public agency partnerships



















































































△drcog







































































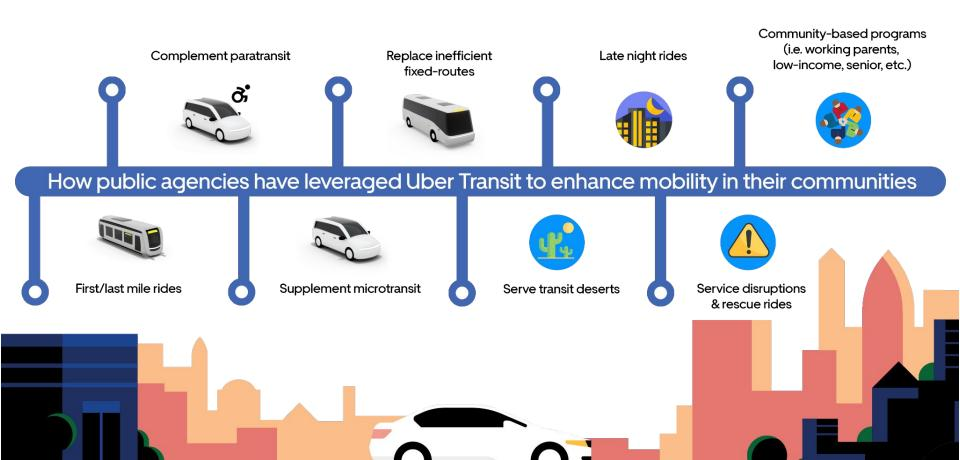








How cities & agencies are working with Uber Transit



Kyle-Uber 3.14

Launch year: 2020

Goal:

Provide a cost effective on-demand transit option for residents and visitors

Cost to rider:

- \$3.14 within city limits (+over \$13.14), including Austin Veterans Administration Clinic (outside city limits)
- 3.14% off to/from Austin-Bergstrom Airport

Cost to city: no more than \$10 per trip







Riders redeem Uber Vouchers in the City of Kyle's government app each month

Independent living for seniors

Omnitrans RIDE program offers a monthly subsidy to use Uber for medical appointments, work, grocery shopping, and other trips.

Eligibility

 Seniors (age 62+) and individuals with disabilities who reside in the Omnitrans service area are eligible to participate in the program.



Take an Uber ride!

Eligible residents of Rancho Cucamonga and the San Bernardino Valley now can use Uber for up to half of the cost, thanks to Omnitrans' Uber RIDE program!



CAN I RIDE

Community members who are 62 years or older, or have a disability, can take advantage of the Uber RIDE program.



WHAT'S THE COST

Uber RIDE users can have half of the cost or their ride subsidized, up to \$15 per trip and 15 trips per month.

WHERE CAN I TRAVEL



Uber RIDE can take you anywhere in Omnitrans' service area, as long as your trip begins or ends in one of the 15 cities it serves. Get details at omnitrans.org.

More information 909-379-7341







Pilot programs starting at \$50K



Feedback or questions?

email transit@tolleson.az.gov Tolleson Transit Hotline (623) 478-8758 Scan QR for more information.





Ouestions? - (626) 331-5366

for more

information



Direct Connect first-mile/last-mile

- Partners since 2016
- \$5 discount for trips that start or end at 26 eligible bus stops/transit stations within Pinellas County
- 5am to 12am, 7 days a week
- Uber supports over 1,500 trips per week





We are solving age-old transportation barriers with technology, innovation, and Uber.

Brad Miller Chief Executive Officer, PSTA Passenger Transport





Direct Connect is simple

This program lets you get a discounted ride to/from a PSTA Direct Connect location, so you can skip the walk to/from the PSTA bus while staying safe and comfortable. Direct Connect makes using the PSTA system easy and saves money. With 26 locations across the county, there is a convenient Direct Connect stop near the start and end of your bus ride. Choose from one of PSTA's innovative partnerships with Uber, Lyft, United Taxi and Wheelchair Transport to get you where you need to be quickly and affordably. Direct Connect is available from 5:00 a.m. until 12:00 a.m., 7 days a week.

Uber

Click on this voucher link to add the voucher to your Uber app account (<u>tuber.com/pstadirectconnect</u>). Then enter the Direct Connect location as described on the map, or use current location when at a Direct Connect location to get \$5 off your of your trip.

PSTA Overview Map



Metrolink service disruption mitigation

Uber Vouchers

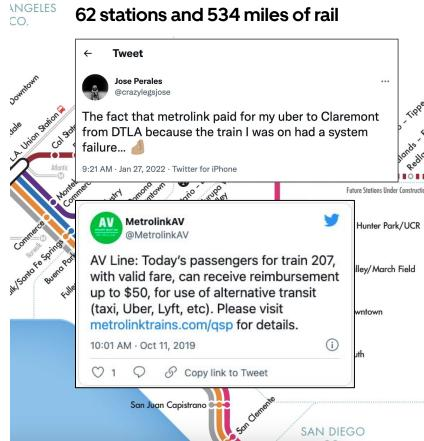
Metrolink provides up to \$50 Uber Voucher during unplanned service disruptions

Metrolink distributes between 1,000 - 2,000 Uber Vouchers per event

Outcomes

Reduced reimbursement requests by 50% Improved customer experience and loyalty





Contact us

Chris Margaronis, Transit Partnerships Executive chris.margaronis@uber.com

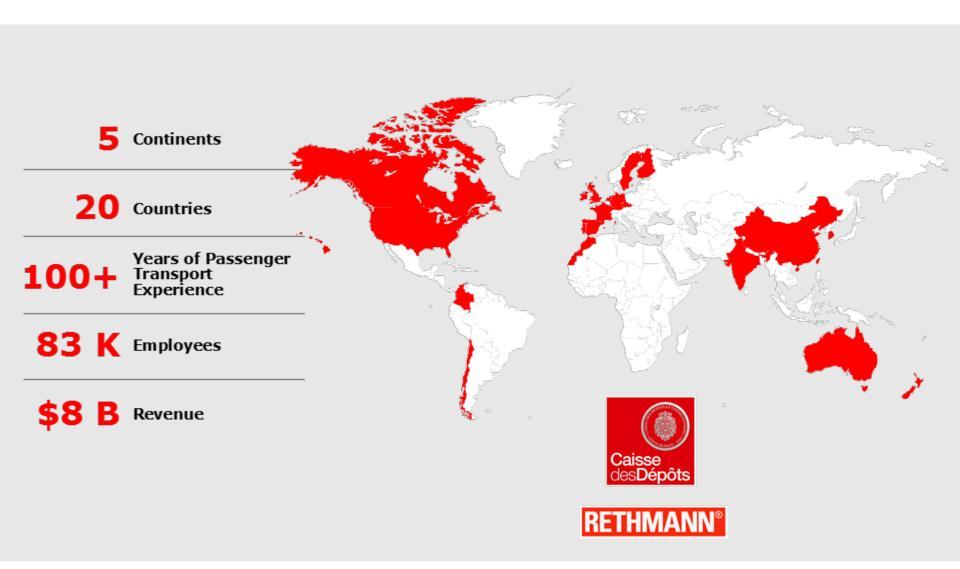
uber.com/transit/



Empowering freedom to move for everyone, every day; thanks to safe, reliable, and innovative solutions that serve the common good



Transdev Group - Sharing Best Practices





Transdev + First Transit = Strong and Stable Partner

Transdev's Financial Strength:

- Ensuring unparalleled stability.
- Adequate funds to support all operations and maintenance throughout the agreement.
- No existing conditions (like bankruptcy or litigation) that could hinder commitments.

Transdev's Acquisition of First Transit: Industry Transformation:

- Rapid evolution in passenger transportation, driven by tech advancements and sustainability.
- Commitment to helping our clients innovate, prepare the future workforce and boost ridership.

Shared Values and Expanded Resources:

- Acquisition by Transdev North America amplifies shared safety, reliability, and innovation values.
- Enriched passenger resources, benefiting all of our clients.

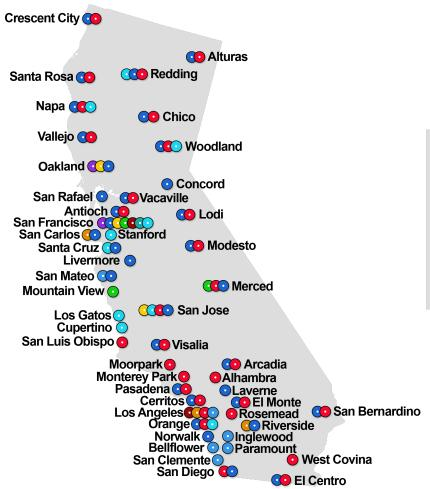


U.S. Operations:

- 32,000 employees
- 17,000 vehicles
- 400 operating locations in 48 states



California's Preferred Transit Partner







Multi-Modal Expertise

- Whether coordinating a paratransit service with fixed route buses or managing a complex interconnected network of transit options, Transdev has the expertise and resources to help our clients succeed.
- Transdev is a pioneer in the creation and development of public-private partnerships in the transportation sector.



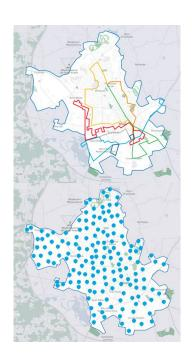


Via believes in a world where everyone has access to efficient, affordable mobility



Areas of Expertise

We have spent the past decade reinventing public transit







Via is the world's leading provider of public mobility solutions

650

Partners

125M

Rides served

65+

Paratransit Services

25+

Commingled Services





Via background and experience

Via has a deep commitment to transit in California

50+

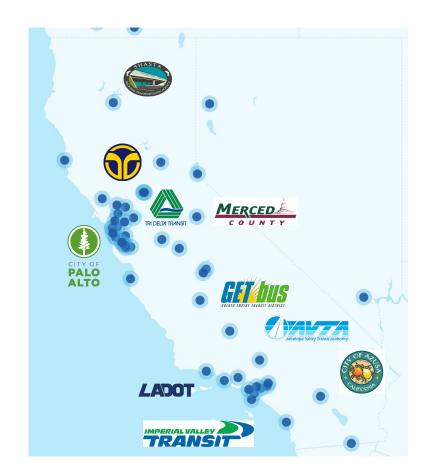
Partners since 2015

2.8M+

Rides

70

Local CA employees



Via supports our partners to plan, fund, and operate shared, accessible, zero-emissions public transit



Cupertino, CA

- Service expansion and fleet electrification funded by CalSTA's TIRCP grant
- First ever microtransit service to be funded through TIRCP



Imperial Valley, CA

- · Service funded by Clean Mobility **Options Voucher grant**
- Launched with PHEVs, transitioning to full EVs
- 6.3 avg utilization



Jersey City, NJ

- FMLM service incorporates both ICE and electric vehicles, with phased approach to increasing EVs over time
- 60% of rides connect to fixed route hubs; 50% of rides are shared




Areas of Expertise

Via's platform: one-stop-shop for service planning and delivery



Customer-facing application

Driver-facing application



Operations Center (Scheduling and dispatch tools)

Planning Tools





Thank you.

Krista Glotzbach
VP, Partnerships
krista@ridewithvia.com
415-275-2453





Who We Are & What We Do

Founded 1975

Over 45 years of transportation expertise

Full Service

Provide paratransit, fixedroute, corporate, university and airport shuttles, and school transportation services

110 M Passengers

Served while driving over 300 million miles annually

150 Transit Agencies

Supported and corporations in 25 states and two Canadian provinces

10,000 vehicles

Maintained vehicles in 100+ maintenance shops

\$1B in Annual Revenues

with 15,000 dedicated transit professionals

10 Years +

Focused on long-term relationships

Safest Operator

Named industry's safest operator with the lowest accident rate of major fixed route and paratransit service providers

On-demand

Operate more on-demand, advanced reservation-based transportation than any other North American company MV is Americanowned and the largest privatelyowned transportation contract services company in North America





PARATRANSIT

Providing specialized on-demand ADA-compliant transportation of persons with disabilities and the elderly

Uniquely serve diverse metropolitan areas as well as rural and suburban locations

Offering unique blended model to maximize efficiency and reduce costs, increase service

Operate more on-demand, reservation-based transportation than any other company

FIXED ROUTE

Operate fixed-route, flex- route, commuter bus, and shuttle services throughout North America

Provide some of the largest privately operated services in the nation

MV operates more fixed route and shuttle services than any other contractor in Southern California

Increasing on-time performance & reducing cost through Optibus analytics approach

SHUTTLE

Operate campus circulator and on-demand services for corporations, universities and airports

Connect employees, students and passengers from commuter train stations, transfer centers, parkand-ride lots, and other origins

Provide additional route optimization and ridership planning support

Optimize services with both proprietary and leading industry on-demand platforms

SCHOOL TRANSIT

Expertise with both traditional school transportation and special needs transit

Deploying advanced technology for safety, route optimization, and mobile parent application for bus tracking.

A market leader providing safe and reliable school bus operations since 2001

PROFESSIONAL SERVICES

Providing expert transit-oriented technology and professional services

Optimizing customer's investments leveraging the latest transit platforms

Enhancing customer experience and operational efficiency with services including Zero Emission Rollout Planning, Run Cuts, Route Optimization, Trapeze Consulting, and Call Center Services

Powered by the MV Alliance for Innovation in Mobility (AIM)



Core Capabilities



Operational Expertise

45-years of expertise across the full operations and systems planning lifecycle: scheduling, dispatch, maintenance, and driver operations

Local general manager ensures customer focus and transparency

Demand management and route optimization

Maintain 10,000 vehicles

Drive 300+ million miles per year

More than 150 active contracts

Safety & Training

Rigorous integrated cross-MV system of policies, procedures and programs

Regimented driver development curricula with 60-110 hours of learning

Central safety team monitors all preventable/non-preventable accidents, each onboard filmed event is reviewed with driver by coach within 24 hrs

MV is the largest user of DriveCam onboard safety event capture system

Maintenance

Provide safe, reliable, and clean fleet of 10.000 vehicles

MV best practices for preventative and *predictive* maintenance

Deep insource skills for PMI, brake, tune-up, and engine overhauls

Competitive cost structure through national procurement relationships

1,400 professionals / 100+ Maint. Depots 1,100 engine overhauls per year Al-based predictive maintenance

Technology Management & Integration

Leader in leveraging advanced technology to optimize safety & efficiency

Expertise with leading transit management platforms technologies

Hosted and distributed solutions for reservations, scheduling, dispatching

Leading innovation in predictive analytics and remote virtual assistance

Collaborative partnerships with leading technologies: Microsoft, Trapeze, TripShot, Syncromatics, and others





Zero Emission Vehicle and Sustainable Transportation Leadership

MV is helping customers cut through the hype to develop practical and sustainable alternative fuel and electric vehicle strategies

Expertise in Zero Emission operations, maintenance, charging strategy, route optimization and ZE rollout planning

Strategic partnerships with leading EV and CNG manufacturers and ecosystem specialists

Operate and maintain 2,000 alternative fuel vehicles across the MV fleet, including some of the industry's largest and most complex EV deployments









MV Safety Performance





MV's data-driven approach to safety analyzes DriveCam data to identify risk by behavior, operator profile, times and days of week, and locations. These key insights continually shape our safety program.

AS A RESULT OF OUR DATA-DRIVEN FOCUS ON SAFETY, MV ACHIEVED A RISKY behavior severity rate 56 percent lower than our transit industry peers.



MV INNOVATION TO INCREASE PERFORMANCE

Additional Information





Fully Digital Maintenance Shop HoloLens2 for OEM and SME Support MV Insights
Predictive
Maintenance
Analytics

088

PRIMARY TARGET

008





Trapeze EAM Maintenance Management Information System and SME support

Seamless Service Transition

Additional Information

For more than 45 years, there is no transition scenario that we have not experienced. From transitioning services within hours to minimize disruption in emergency scenarios, to seamlessly transitioning large and complex services, we have managed it all.

MV expertise, methodology and best-in-class tools ensure seamless, predictable and controlled service transition

Transition Experts

Specialized transformation & change management experts

Dedicated start-up team

World-class driver and safety trainers

Local, regional and national recruiting partnerships

Start-up readiness, cutover and service continuity planning

Transition Methodology

Proprietary best practice repository

Proven runbooks and performance management models

Governance

Union transition management plans

Functional process methodologies: safety, driver training, maintenance, recruiting, facility management, IT

Best Practice Toolkit

Project initiation tracking tool

Daily task boards / standardized project schedules

Applicant tracking system

Employee, agency and community communications plans

Customized start-up information microsites





MV in the Community

- For over 45 years, MV has embraced the communities where we live and work with a spirit of involvement, service, and caring
- We raise awareness of local services for our clients, attend and support community events, and mobilize in times of need or crisis
- Our customers can count on MV to represent their community with dignity, honor, and respect
- MV teams support food drives, shuttling groups of homeless children to the movies, community safety programs, and provide various transit services for community events.
- In 2017 MV mobilized before Hurricane Harvey made landfall to help people evacuate the region
- In 2018 & 2019 MV supported community evacuation and first responder transportation during CA wildfires





We Will Deliver The Best Customer Experience with Industry-leading Safety, Reliability, and Innovation



Our Promise

We will always place the safety and security of our passengers, our employees and our communities above all else.

We will work collaboratively within our workplace, our business partnerships, and our community to improve the quality of life.

We will strive to pursue new ideas that will bring value to our customers.





THANK YOU

To learn more about MV, visit www.mvtransit.com.

Circuit A Turnkey, Electric & Shared Solution

We eliminate inefficiencies, align with user-behavior, and complement existing infrastructure.

It's Plug & Pay, and Cheaper



Over 1 million rides & may solve a problem that even Uber can't...

- Business Insider



How this electric vehicle ride-share company won the trust of cities without 'disrupting' them.

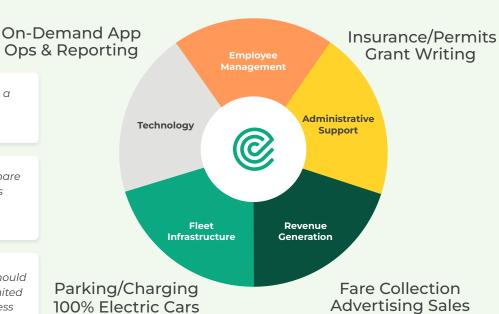
- Fast Company



This is a proven solution that should immediately benefit transit-limited (city dwellers) and expand access to zero-carbon mobility.

- Micah Kotch, BMW Mini Strategy Team

Management W2 Employee Drivers





Electric Vehicle Options

NEV (Neighborhood Electric Vehicles)

- Waev GEM E6 Made in USA
- 5 passengers
- 80+ miles per charge
- ADA configurations
- Branding opportunities

Sedans

- Kia Niros, Teslas, Hyundais, etc.
- 4 passengers
- 300+ miles per charge
- Branding opportunities

Vans

- 8-15 passengers
- 150+ Miles per charge
- ADA configurations
- Branding opportunities









Case Study 1: Huntington Beach

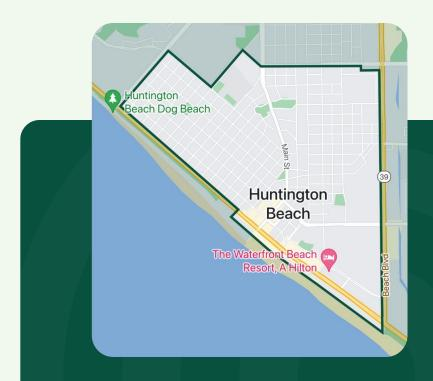
MARKET HIGHLIGHTS

- On-demand neighborhood electric shuttle service launched July 2021
- \$2-\$4 fare per person
- 80,000+ rides, 142,000+ passengers, and 5 vehicles
- Circuit is one of just two vendors with on-demand services currently operating with OCTA funding and aligned with necessary data reporting requirements.









Case Study 2: Chula Vista

MARKET HIGHLIGHTS

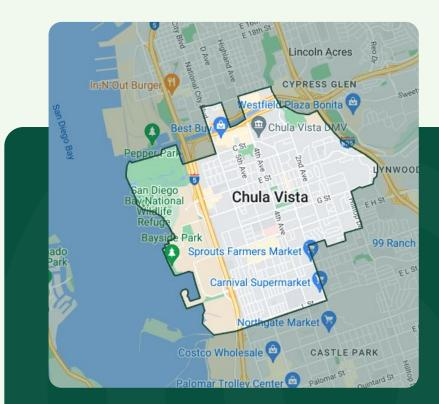
- Circuit helped the City of Chula Vista to apply for grant funding through the The Clean Mobility Options Pilot Program (CMO), receiving \$998,377.
- Launched a successful Senior Only on-demand ride service (55+) which led to expansion of the program to the general public for a small fare.











Case Study 2: Chula Vista

MARKET HIGHLIGHTS







Each month:

1,500+ Seniors served

150+ WAV rides completed (Wheelchair-Accessible Vehicles)

1.3 tons GHG emissions saved





Ready to get moving?







ridecircuit.com @ride_circuit



Appendix slides



National Operations

New Jersey

- Asbury Park
- Belmar Beach

South Florida

- Ft. Lauderdale
- Hollywood
- Miami
- Palm Beach/West
 Palm Beach
- Pompano
- West Palm Beach
- Boca Raton

Washington, D.C.

Southwest DC

Massachusetts

- Boston
- Plymouth

New York

- East Hampton
- Montauk
- New Rochelle
- Southampton
- Williamsburg

Texas

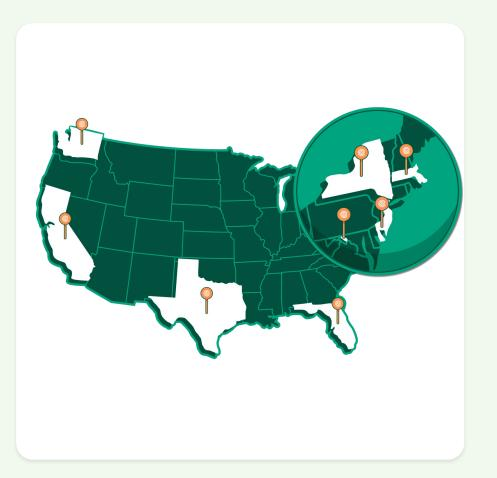
- Austin
- Dallas
- Houston
- West Dallas

Washington

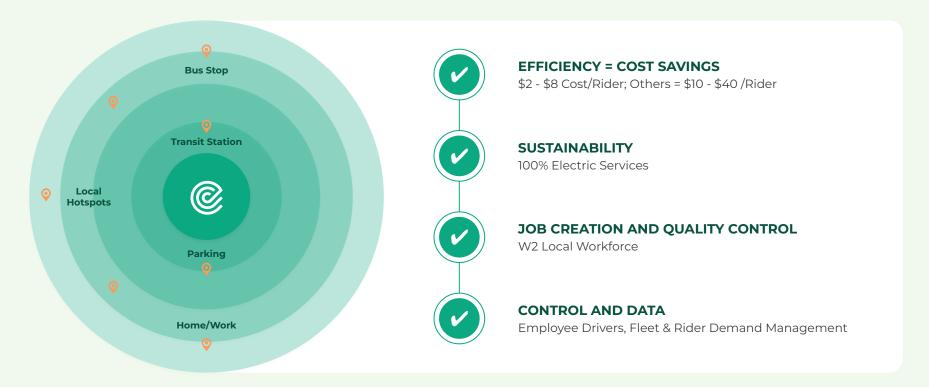
Bellevue

California

- Culver City
- Chula Vista
- Carlsbad
- Huntington Beach
- Inglewood
- Leimert Park
- Marina Del Rey
- National City
- Newport Beach
- Oceanside
- Pacific Beach
- San Diego
- Santa Monica
- Venice



Structural Last Mile Solution





Optional Revenue Share Programs

Reduce costs with fares and advertising







Nominal fares keep service accessible to all

Award winning OOH media campaigns

Support local businesses with local advertising



City of Long Beach

MARKET HIGHLIGHTS

- Paid for using City's American Recovery Act grant to help stimulate local economy
- Downtown Long Beach and Belmont Shore service areas will be combined in Q1 through a recent AQMD grant





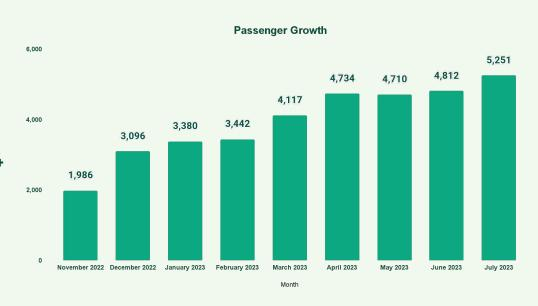






MARKET HIGHLIGHTS

- 50%+ of total rides are pooled/shared for efficiency
- 5,000+ riders in July with just 4 days of service per week!
- Circuit's virtual stops are placed at bus stops and other key destinations to promote transit ridership



Continuous MoM Ridership Increase

Circuit offers a turn-key solution for on-demand microtransit. All-electric vehicles with low gross per vehicle hour operating cost.

EXPERIENCE

- Founded 2011; offices in LA, NYC, and South FI
- Programs in 30+ cities, 200+ vehicles, 350+ employee drivers
- Chosen for DC Mobility Innovation District and NYSERDA Electric Mobility Challenge.

REFERENCES

- City of Chula Vista
- Los Angeles Cleantech Incubator
- City of San Diego
- City of New Rochelle

SERVICES

- Rider app
- 100% electric vehicles
- Hiring & mgmt (W2 drivers)
- Software & infrastructure
- Data reports & analysis
- Systems & insurance
- Back-end management
- Revenue share from fare and 3rd party ads (optional)

EQUITY

- Community engagement
- Multilingual app
- Unbanked and non-smartphone access
- ADA accessible vehicles

If you're a senior and need a ride in Chula Vista, this free new service can help



Chula Vista resident Joanie Corey got a first-hand look last week at the city's free on-demand shuttle for seniors. (Tammy Murga / The San Diego Union-Tribune)



Transform Mobility for Today and Tomorrow

RideCo is the most adopted cloud-based paratransit and microtransit solution among the 10 largest cities in the United States.

95%

customer retention rate

95%

on-time performance

60+

deployments in North America

4.8/5

star strip rating





SEPTA

HOUSTON, TX

▶ LOS ANGELES, CA

PHILADELPHIA, PA



LAS VEGAS, NV



KANSAS CITY, MO



SAN ANTONIO, TX



CALGARY, AB



ORANGE COUNTY, CA

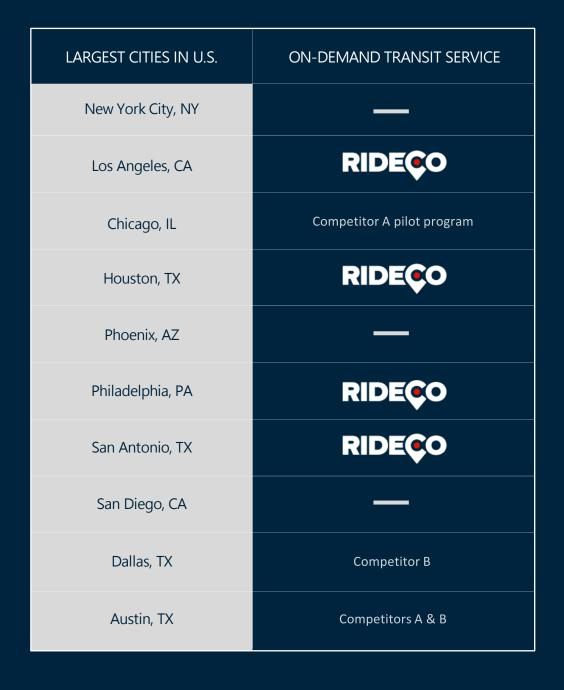


RIVERSIDE COUNTY, CA



RideCo Has the Leading Market Share across the Largest U.S. Cities

Among the 10 largest cities in the U.S., 7 transit agencies have adopted app-based on-demand public transit, and RideCo serves 57% of them.





WHY AGENCIES CHOOSE RIDECO

Performance and Service Excellence



4.9/5





4.8/5





4.7/5





4.7/5



"It's like Uber but on time and a better driver experience. Faster service, better customer service. Thank you!"

- Matt Jacobs, San Antonio VIA Link, Microtransit

"Very handy and fast. Really recommend the Calgary Transit OnDemand app."

– Tijesuni Adegunju, Calgary On-Demand Transit, Mirotransit user

"Metro Micro is a great tool to get you to a variety of places that maybe you didn't think you were going to use transit for. Go Metro Micro!"

- Dorothy, Los Angeles Metro Micro, Microtransit user

"This is an awesome service. The drivers are great, super convenient and only \$2."

– Benjavy, RTC On-Demand Las Vegas, Mirotransit user

RIDECO ON-DEMAND TRANSIT

Product Suite





Passenger App

User-facing smartphone app, web portal, and concierge tool for trip reservation and management that provides a seamless rider experience.



Driver App

In-vehicle driver-facing application for automated vehicle location, mobile data communication, and real-time dispatch and data collection.



Operations Center

Dashboard suite designed to streamline operations and service monitoring for your dispatch center.



Data Insights

Standardized and custom reporting to provide the operational and business intelligence required to monitor your deployment.



Profile Manager

A centralized space to store all your rider information including ride preferences, emergency contacts, standing orders, and more.

ABOUT RIDECO


RideCo in California

- City of Gardena
- City of Inglewood
- LA Metro
- City of Milpitas
- City of Moorpark
- City of Morgan Hill

- OCTA
- RTA
- OmniTrans
- City of San Gabriel
- Sunline Transit Agency
- City of West Hollywood
- Humboldt Transit Authority







Transform Mobility for Today and Tomorrow

RideCo partners with innovative and progressive transit agencies and organizations to strive for what's possible, delivering on-demand transit that enables more equitable, accessible, efficient, and cost-effective mobility.

- rideco.com
- letschat@rideco.com





Freedom Leading to Independence



OCTA Vendor Fair Presentation Presenters:

- Diego Hernandez- Business Development Coordinator
 - Skyy Fisher- Business Development Manager
 - Medford Auguste- General Manager



Meet Our Leadership Team

Freedom Leading to Independence



Delilah Lanoix, Co-founder & CEO

20+ Years in ADA/Specialized Transportation Industry
Co-Founder of SMS Transportation with



John Harris, Co-founder & COB

- 20+ years in ADA/SpecializedTransportation
- Corporate & Transportation Law
- Principal at Harris & Associates
- J.D. from UCLA



Andrew Downard, Co-founder

- Multiple exits (Including StyleWhere)
- Extensive Product Development Experience
- Ph.D. Chemical Engineering from Caltech



Geri Willis, COO

- 25+ years experience in Operations
- Certified in OperationalChange, training and Quality assurance
- Studied Business Administration, University of Riverside



Sebastian De Vivo, CFO

- Focus on the social impact space, including partnerships with City of LA, Mayor Eric Garcetti, and SBA
- \$25M+ raised for various start-ups and minority entrepreneurs
- Ph.D. from Stanford



Freedom Leading to Independence

ButterFLi incorporated in 2016- The ButterFLi Story:

Company Mission:

ButterFLi: Our Mantra Fli is "Freedom Leading to Independence."

We change lives by providing safe and affordable transportation to those whose access to mobility options is severely limited or nonexistent.

We are disrupting and democratizing transportation in this industry!



Freedom Leading to Independence

Network of Transportation Companies:

- Access to ALL Levels of Assisted Transportation
 - Ambulatory
 - Wheelchair accessible
 - Gurney accessible
 - Gurney & Wheelchair Bariatric
- Certified drivers who go through strict compliance
- On-demand & scheduled pick-up times







ButterFLi's Technology Platform

Freedom Leading to Independence

- Our Technology Platform is solving a big problem in the market and supports B2B/B2C Customers:
 - Driver App & Customer App (Android and iOS)
 - Web portals
 - Enterprise
 - Provider
 - Administration
 - Book a Ride-On-Line Via our Website



Freedom Leading to Independence

Client Solutions:

"Butterfli Technologies is dedicated to delivering excellence in a world where customers expect service continuity 24/7 and experiences that are fast, efficient, and solve issues the first time"

- Delilah Lanoix



Freedom Leading to Independence

Thank you for your time!

Diego Hernandez- BD Coordinator <u>diego@gobutterfli.com</u> 213-561-2740

Skyy Fisher- BD Manager skyy@gobutterfli.com

Medford Auguste- General Manager Medford@gobutterfli.com

Measure M2 Project V Transit Operator Vendor Fair October 30, 2023

Vendor Fact Sheet

Company Name	Services Provided	Current and Past Areas/Agencies Served	Offer Vehicle Leases/ Purchases?	Years in Business	Company Contact
Butterfli	On-demand rideshare, On-demand assisted transportation, Fixed route	Orange County, Los Angeles County, San Bernardino County, Riverside County, Ventura County	-	7	Diego Hernandez Business Development Coordinator & Strategic Initiatives diego@gobutterfli.com (213) 561-2740
Circuit Transit Inc.	On-demand rideshare, Fixed route	40+ cities nationally, including Huntington Beach, San Diego, Long Beach, Carlsbad, Oceanside, Pacific Beach, Chula Vista, Culver City, Santa Monica, and Palm Desert	Yes	10+	Daniel Kramer VP, Business Development daniel@ridecircuit.com (562) 252-6680
Keolis Transit Services	Fixed route	Irvine and Anaheim	-	20+	-
LAZ Transportation	Fixed route, On-demand rideshare	Dana Point, Mission Viejo, Laguna Beach, Irvine, Laguna Niguel, San Juan Capistrano	-	41	Kristin Martinez National Director of Transportation kmartinez@lazparking.com (714) 420-9437
Lyft, Inc.	On-demand rideshare	San Clemente	-	11	Calli Cenizal Head of Transit and Governmental Partnerships ccenizal@lyft.com
MV Transportation Inc.	Fixed route, On-demand rideshare, Microtransit	Irvine, Multiple Cities throughout Orange County with the provision of OCTA fixed route services	Yes	48	Scott Neeley VP Business Development scott.neeley@mvtransit.com (817) 600-8896
RideCo Inc.	On-demand rideshare	OCTA, LA Metro, Gardena, San Gabriel, Riverside Transit Agency, OmniTrans, SunLine Transit Agency, Moorpark, Milpitas, Morgan Hill, and many more	-	10	John Denefeld Senior Account Executive john.denenfeld@rideco.com (519) 572-0003
Transdev, Inc.	Fixed route, Microtransit, NEMT, On-demand rideshare, Paratransit, shuttle, Fleet services	Over 70 operating locations in California, including OCTA and cities in Orange County	-	100+	W.C. Pihl Senior Vice President Business Development bd@transdev.com (630) 571-7070





Company Name	Services Provided	Current and Past Areas/Agencies Served	Offer Vehicle Leases/ Purchases?	Years in Business	Company Contact
Uber	On-demand rideshare	We currently operate in all OC cities	-	13	Chris Margaronis Transit Partnership Executive chris.margaronis@uber.com
VIA Transportation, Inc.	On-demand rideshare, Transit planning software and services (Remix)	Orange County, City of Irvine, Calexico CA, Bakersfield CA, Venice CA, LA Metro, AVTA (50 total in CA)	Yes	12	Krista Glotzbach Vice President, Partnerships krista@ridewithvia.com (415) 2752453
Cabco Yellow Inc	On-demand rideshare	Entire County of Orange	Yes	30	Melissa Gomez Project Manager melissa@cayellow.com (714) 559-8300





Transit Operator Vendor Fair - Zoom Registration Tracker

Agency/Organization County of Orange Rancho Mission Viejo City of Laguna Beach City of San Clemente City of Seal Beach City of Costa Mesa City of Irvine City of Newport Beach	Attendance Present Present Present Present Present Present Present Present
Rancho Mission Viejo City of Laguna Beach City of San Clemente City of Seal Beach City of Costa Mesa City of Irvine City of Newport Beach	Present Present Present Present Present
City of Laguna Beach City of San Clemente City of Seal Beach City of Costa Mesa City of Irvine City of Newport Beach	Present Present Present Present
City of San Clemente City of Seal Beach City of Costa Mesa City of Irvine City of Newport Beach	Present Present Present
City of Seal Beach City of Costa Mesa City of Irvine City of Newport Beach	Present Present
City of Costa Mesa City of Irvine City of Newport Beach	Present
City of Irvine City of Newport Beach	
City of Newport Beach	Drocont
	F1696 l
	Present
City of Huntington Beach	Present
City of Dana Point	Present
RideCo	Present
Curt Pringle & Associates	Present
Uber	Present
RideCo	Present
RideCo	Present
Transdev	Present
MV Transit	Present
LAZ Parking	Present
	Present
ButterFLi	Present
Circuit	Present
Via Transportation	Present
	Present
OĆTA	Present
City of Anaheim	Present
OCTA	Present
City of Mission Viejo	Present
	Present
OCTA	Present
Keolis	Present
OCTA	Present
	City of Dana Point RideCo Curt Pringle & Associates Uber RideCo RideCo RideCo Transdev MV Transit LAZ Parking LAZ Parking ButterFLi Circuit Via Transportation Nelson\Nygaard City of Mission Viejo County of Orange City of Laguna Niguel City of Dana Point OCTA City of Mission Viejo City of Anaheim OCTA City of Mission Viejo City of Laguna Beach OCTA